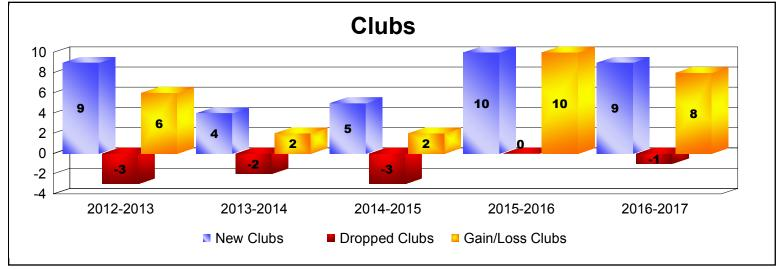
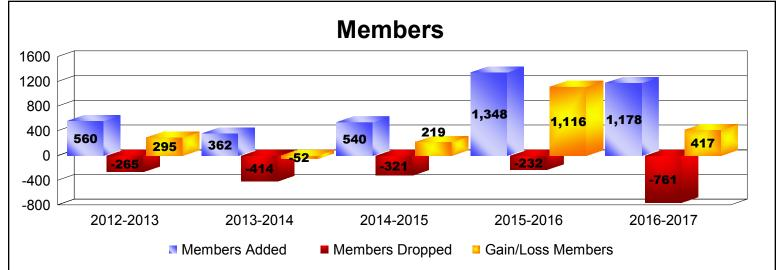
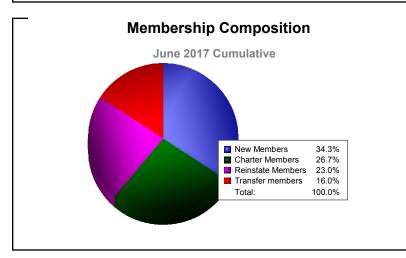
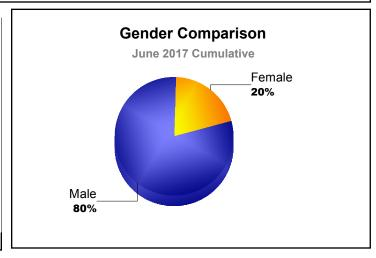
District 315A1 As of June 2017 Cumulative

Year	New Clubs	Dropped Clubs	Gain/ Loss Clubs	New Members	Charter Members	Reinstate Members	Transfer Members	Total Member Added	Total Members Dropped	Gain/ Loss Members
2012-2013	9	-3	6	216	189	92	63	560	-265	295
2013-2014	4	-2	2	209	114	14	25	362	-414	-52
2014-2015	5	-3	2	325	149	61	5	540	-321	219
2015-2016	10	0	10	1090	219	19	20	1348	-232	1116
2016-2017	9	-1	8	404	315	271	188	1178	-761	417
Average	7	-2	6	449	197	91	60	798	-399	399









MBR0065 Page 1 of 1 7/21/2017 12:50:13PM